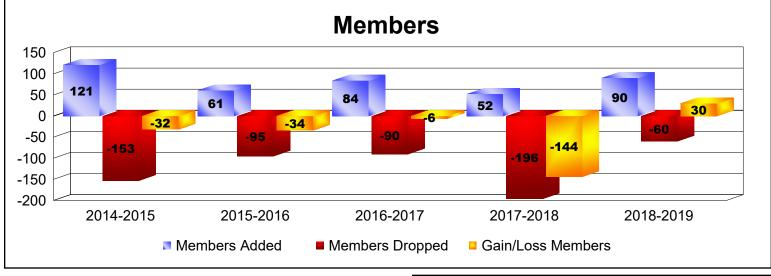
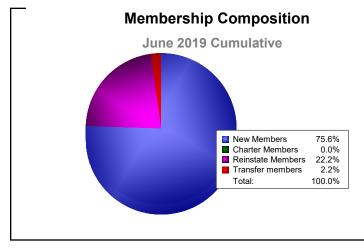
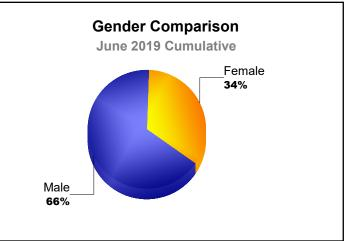
District 8 O

As of June 2019 Cumulative

Year	New Clubs	Dropped Clubs	Gain/ Loss Clubs	New Members	Charter Members	Reinstate Members	Transfer Members	Total Member Added	Total Members Dropped	Gain/ Loss Members
2014-2015	0	-2	-2	99	5	14	3	121	-153	-32
2015-2016	0	-2	-2	53	0	8	0	61	-95	-34
2016-2017	0	-1	-1	76	0	7	1	84	-90	-6
2017-2018	0	-5	-5	50	0	2	0	52	-196	-144
2018-2019	0	0	0	68	0	20	2	90	-60	30
Average	0	-2	-2	69	1	10	1	82	-119	-37
0 -1 -2 -3	-2	-2	0	2 -2	-1	.1	-5	-5	0 0	
-4 -5	2014-20		2015- ■ New C		2016-20		2017-2018 ain/Loss Clu		2018-2019	







MBR0065